Northern California Gas Authority No. 1

# **Financial Statements**

as of December 31, 2018 and 2017 and **Report of** 

**Independent Auditors** 

# NORTHERN CALIFORNIA GAS AUTHORITY No. 1 TABLE OF CONTENTS As of and for the Years Ended December 31, 2018 and 2017

Report of Independent Auditors				
Management's Discussion and Analysis - Unaudited				
Financial Statements	9			
Notes to Financial Statements				
Note 1. Organization and Operations	12			
Note 2. Summary of Significant Accounting Policies	13			
Note 3. Cash, Cash Equivalents, and Investments	16			
Note 4. Prepaid Gas Supply	18			
Note 5. Long-term Debt	18			
Note 6. Commitments	20			
Note 7. Contingencies	21			

THIS PAGE INTENTIONALLY LEFT BLANK



#### INDEPENDENT AUDITORS' REPORT

To the Board of Directors of Northern California Gas Authority No. 1 Sacramento, California

We have audited the accompanying financial statements of Northern California Gas Authority No. 1 which comprise the Statements of Net Position as of December 31, 2018 and 2017, and the related Statements of Revenues, Expenses and Changes in Net Position, and Statements of Cash Flows for the years then ended and the related notes to the financial statements.

#### Management's Responsibility for the Financial Statements

Management is responsible for the preparation and fair presentation of these financial statements in accordance with accounting principles generally accepted in the United States of America; this includes the design, implementation, and maintenance of internal control relevant to the preparation and fair presentation of financial statements that are free from material misstatement, whether due to fraud or error.

#### Auditors' Responsibility

Our responsibility is to express an opinion on these financial statements based on our audits. We conducted our audits in accordance with auditing standards generally accepted in the United States of America. Those standards require that we plan and perform the audit to obtain reasonable assurance about whether the financial statements are free from material misstatement.

An audit involves performing procedures to obtain audit evidence about the amounts and disclosures in the financial statements. The procedures selected depend on the auditors' judgment, including the assessment of the risks of material misstatement of the financial statements, whether due to fraud or error. In making those risk assessments, the auditor considers internal control over financial reporting relevant to the Northern California Gas Authority No. 1's preparation and fair presentation of the financial statements in order to design audit procedures that are appropriate in the circumstances, but not for the purpose of expressing an opinion on the effectiveness of the Northern California Gas Authority No. 1's internal control. Accordingly, we express no such opinion. An audit also includes evaluating the appropriateness of accounting policies used and the reasonableness of significant accounting estimates made by management, as well as evaluating the overall presentation of the financial statements.

We believe that the audit evidence we have obtained is sufficient and appropriate to provide a basis for our audit opinion.

#### Opinion

In our opinion, the financial statements referred to above present fairly, in all material respects, the financial position of Northern California Gas Authority No. 1 at December 31, 2018 and 2017, and the changes in its financial position and its cash flows for the years then ended, in accordance with accounting principles generally accepted in the United States of America.

## Other Matter

#### Required Supplementary Information

Accounting principles generally accepted in the United States of America require that the Management's Discussion and Analysis as listed in the table of contents be presented to supplement the financial statements. Such information, although not a part of the financial statements, is required by the Governmental Accounting Standards Board who considers it to be an essential part of financial reporting for placing the financial statements in an appropriate operational, economic, or historical context. We have applied certain limited procedures to the required supplementary information in accordance with auditing standards generally accepted in the United States of America, which consisted of inquiries of management about the methods of preparing the information and comparing the information for consistency with management's responses to our inquiries, the financial statements, and other knowledge we obtained during our audit of the financial statements. We do not express an opinion or provide any assurance on the information because the limited procedures do not provide us with sufficient evidence to express an opinion or provide any assurance.

Baker Tilly Virchaw Krause, LLP

Madison, Wisconsin February 15, 2019

# NORTHERN CALIFORNIA GAS AUTHORITY No. 1 MANAGEMENT'S DISCUSSION AND ANALYSIS - UNAUDITED For the years ended December 31, 2018 and 2017

#### Using this Financial Report

This annual financial report for Northern California Gas Authority No. 1 (Agency) consists of management's discussion and analysis and the financial statements, including notes to the financial statements. The basic Financial Statements consist of the Statements of Net Position, the Statements of Revenues, Expenses and Changes in Net Position and the Statements of Cash Flows.

The Agency's accounting records are maintained in accordance with Generally Accepted Accounting Principles for proprietary funds as prescribed by the Governmental Accounting Standards Board. The Agency's accounting records generally follow the Uniform System of Accounts for Public Utilities and Licensees prescribed by the Federal Energy Regulatory Commission.

#### **Overview of the Financial Statements**

The following discussion and analysis of the financial performance of the Agency provides an overview of the financial activities for the years ended December 31, 2018 and 2017. This discussion and analysis should be read in conjunction with the Agency's financial statements and accompanying notes, which follow this section.

The Statements of Net Position provide information about the nature and amount of resources and obligations at a specific point in time.

The Statements of Revenues, Expenses and Changes in Net Position report all of the Agency's revenues and expenses during the periods indicated.

The Statements of Cash Flows report the cash provided and used by operating activities, as well as other cash sources such as investment income and debt financing, and other cash uses such as payments for debt service.

The Notes to Financial Statements provide additional detailed information to support the financial statements.

#### **Nature of Operations**

The Agency is a joint powers authority (JPA) formed by the Sacramento Municipal Utility District (SMUD) and the Sacramento Municipal Utility District Financing Authority (SFA) in 2007. SFA is a JPA formed by SMUD and the Modesto Irrigation District (collectively, Members). The Agency was formed for the purpose of prepaying for a fixed quantity supply of natural gas to be delivered over a twenty-year period by Morgan Stanley Capital Group, Inc. (MSCG) under a Prepaid Gas Purchase and Sale Agreement (Prepaid Gas Supply) between the Agency and MSCG. The Agency then sells the natural gas to SMUD. The Agency issued bonds in May 2007, and commenced gas sales in June 2007.

SMUD purchases all of the natural gas delivered to the Agency pursuant to the Gas Supply Contract between SMUD and the Agency. The Agency has no employees and SMUD contributes to the Agency the actual costs of providing general and administrative services.

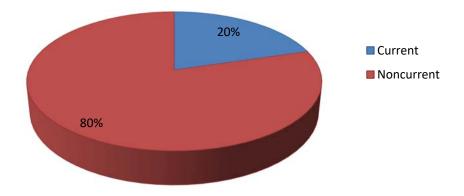
The Agency's Commission is comprised of SMUD's Board of Directors. The Agency is a separate legal entity; however, due to the extent of its operational and financial relationship with SMUD, it is included in the consolidated financial statements of SMUD.

# **FINANCIAL POSITION**

	State	emei		<b>tion Sumn</b> ousands)	nary					
		Dee	cember 31,				Cha	nge		
	2018		2017	2016		2018 vs.	2017		2017 vs	. 2016
Assets										
Current assets	\$ 50,818	\$	59,786	\$ 55,348	\$	(8,968)	-15.0%	\$	4,438	8.0%
Noncurrent assets	 198,303		223,372	 258,079		(25,069)	-11.2%		(34,707)	-13.4%
Total assets	\$ 249,121	\$	283,158	\$ 313,427	\$	(34,037)	-12.0%	\$	(30,269)	-9.7%
Liabilities										
Long-term debt - net	\$ 198,610	\$	233,170	\$ 264,475	\$	(34,560)	-14.8%	\$	(31,305)	-11.8%
Current liabilities	 39,433		37,328	 35,279		2,105	5.6%		2,049	5.8%
Total liabilities	 238,043		270,498	299,754		(32,455)	-12.0%		(29,256)	-9.8%
Net position										
Restricted	16,842		15,216	13,769		1,626	10.7%		1,447	10.5%
Unrestricted	 (5,764)		(2,556)	 (96)		(3,208)	-125.5%		(2,460)	-2562.5%
Total net position	 11,078		12,660	 13,673		(1,582)	-12.5%		(1,013)	-7.4%
Total liabilities and net position	\$ 249,121	\$	283,158	\$ 313,427	\$	(34,037)	-12.0%	\$	(30,269)	-9.7%

The following chart shows the breakdown of the Agency's assets by category:

# 2018 Assets by Category



# 2018 Compared to 2017

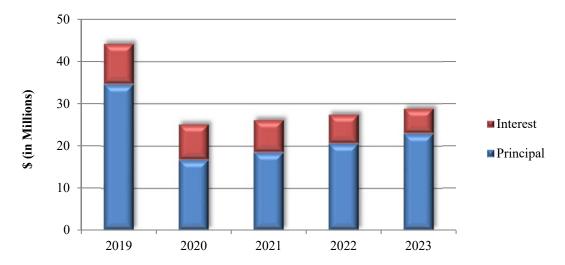
## ASSETS

- Current Assets decreased primarily due to lower current portion of the Prepaid Gas Supply.
- The Agency's main asset is its Prepaid Gas Supply, of which, the noncurrent portion was \$197.4 million at December 31, 2018. Noncurrent Assets decreased due to the amortization of the Prepaid Gas Supply for gas delivered in 2018. The Prepaid gas supply (current and noncurrent portion) was about 89 percent of the Agency's assets at December 31, 2018.

## **LIABILITIES & NET POSITION**

• Long-Term Debt - net decreased primarily due to \$31.3 million of the scheduled principal payments for 2018. At December 31, 2018, the Agency had bonds outstanding of \$233.2 million with maturities through 2027. At December 31, 2018, the 2007 Agency Bonds are rated "A+" by Standard & Poor's. The Agency's bonds are tied to MSCG's credit rating.

The following chart summarizes the debt service requirements of the Agency for the next five years:



# **Debt Service Requirements**

• Current Liabilities increased primarily due to higher current portion of the long-term debt, partially offset by lower credit support obligation to a collateral deposit from MSCG and accounts payable for the net settlement of the interest rate swap due to the counterparty.

# 2017 Compared to 2016

# ASSETS

- Current Assets increased primarily due to higher current portion of the Prepaid Gas Supply.
- The Agency's main asset is its Prepaid Gas Supply, of which, the noncurrent portion was \$222.3 million at December 31, 2017. Noncurrent Assets decreased due to the amortization of the Prepaid Gas Supply for gas delivered in 2017.

# **LIABILITIES & NET POSITION**

- Long-Term Debt net decreased primarily due to \$28.4 million of the scheduled principal payments for 2017. At December 31, 2017, the Agency had bonds outstanding of \$264.5 million with maturities through 2027
- Current Liabilities increased primarily due to higher current portion of the long-term debt, partially offset by lower credit support obligation to a collateral deposit from MSCG, and accounts payable for the net settlement of the interest rate swap due to the counterparty.

#### **RESULTS OF OPERATIONS**

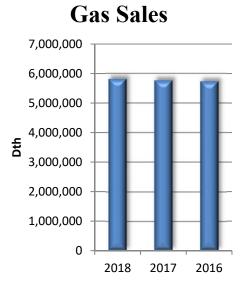
#### Summary of Revenues, Expenses and Changes in Net Position

		Dec	ember 31,			Cha	nge		
	2018	2018 2017		 2016	2018 vs.	2017		2016	
Operating revenues	\$ 43,760	\$	41,895	\$ 40,338	\$ 1,865	4.5%	\$	1,557	3.9%
Operating expenses	 (34,761)		(31,083)	(27,943)	(3,678)	-11.8%		(3,140)	-11.2%
Operating income	 8,999		10,812	 12,395	(1,813)	-16.8%		(1,583)	-12.8%
Interest and other income	876		785	707	91	11.6%		78	11.0%
Interest on debt	 (10,645)		(11,870)	 (12,973)	 1,225	10.3%		1,103	8.5%
Change in net position before	 								
distributions and contributions	(770)		(273)	129	(497)	-182.1%		(402)	-311.6%
Distributions to Member	(881)		(809)	(748)	(72)	-8.9%		(61)	-8.2%
Member contributions	69		69	71	-0-	0.0%		(2)	-2.8%
Change in net position	(1,582)		(1,013)	 (548)	 (569)	-56.2%		(465)	-84.9%
Net position - beginning of year	12,660		13,673	14,221	(1,013)	-7.4%		(548)	-3.9%
Net position - end of year	\$ 11,078	\$	12,660	\$ 13,673	\$ (1,582)	-12.5%	\$	(1,013)	-7.4%

(Dollars in thousands)

#### 2018 Compared to 2017

The following chart shows gas sales in 2018, 2017 and 2016:



- Operating Revenue increased due to higher Gas swap settlement, partially offset by lower gas sales to Member as a result of lower gas price index.
- Operating Expense increased due to higher amortization of the Prepaid Gas Supply.
- Interest expense decreased primarily due to lower bonds outstanding.
- Distributions to SMUD are based on interest earnings on the Debt Service fund not otherwise needed for another purpose, as specified in the indenture of trust. In 2018, the Agency distributed \$0.9 million to SMUD.

# 2017 Compared to 2016

- Operating Revenue increased primarily due to gas sales to Member as a result of higher gas price index.
- Operating Expense increased due to higher amortization of the Prepaid Gas Supply.
- Interest expense decreased primarily due to lower bonds outstanding.
- The Agency distributed \$0.8 million to SMUD in 2017.

# NORTHERN CALIFORNIA GAS AUTHORITY No. 1 STATEMENTS OF NET POSITION

	December 31,					
		2018		2017		
ASSETS						
RESTRICTED ASSETS						
Debt service fund	\$	19,336,565	\$	18,032,562		
Other restricted funds		2,378,910		3,206,630		
Less current portion		(21,715,475)		(21,239,192)		
Total restricted assets		-0-		-0-		
CURRENT ASSETS						
Restricted cash and cash equivalents		21,715,475		21,239,192		
Receivables:						
Gas sales to Member		499,172		481,862		
Accrued interest and other		3,534,399		3,358,025		
Prepaid gas supply		24,948,582		34,586,730		
Other prepayments		15,630		15,630		
Regulatory costs to be recovered within one year		104,796		104,796		
Total current assets		50,818,054		59,786,235		
NONCURRENT ASSETS						
Prepaid gas supply		197,399,935		222,348,517		
Regulatory costs for future recovery		785,975		890,771		
Prepaid bond insurance costs		117,228		132,858		
Total noncurrent assets		198,303,138		223,372,146		
TOTAL ASSETS	\$	249,121,192	\$	283,158,381		
LIABILITIES AND NET POSITION						
LONG-TERM DEBT - net	\$	198,610,000	\$	233,170,000		
CURRENT LIABILITIES						
Accounts payable		1,136,297		1,758,119		
Credit support for collateral obligation		2,378,131		3,203,932		
Long-term debt due within one year		34,560,000		31,305,000		
Accrued interest		1,358,789		1,061,287		
Total current liabilities		39,433,217		37,328,338		
TOTAL LIABILITIES		238,043,217		270,498,338		
NET POSITION						
Restricted		16,842,258		15,215,854		
Unrestricted		(5,764,283)		(2,555,811)		
TOTAL NET POSITION		11,077,975		12,660,043		
COMMITMENTS AND CONTINGENCIES (Notes 6 and 7)						
TOTAL LIABILITIES AND NET POSITION	\$	249,121,192	\$	283,158,381		

The accompanying notes are an integral part of these financial statements.

# NORTHERN CALIFORNIA GAS AUTHORITY No. 1 STATEMENTS OF REVENUES, EXPENSES AND CHANGES IN NET POSITION

	Years Ended December 31,					
		2018		2017		
OPERATING REVENUES						
Gas sales to Member	\$	2,775,121	\$	6,570,887		
Gas swap settlement, net		40,984,418		35,323,763		
Total operating revenues		43,759,539		41,894,650		
OPERATING EXPENSES						
Prepaid gas amortization		34,586,730		30,908,611		
Administrative and general		69,385		69,224		
Regulatory amounts collected in rates		104,796		104,796		
Total operating expenses		34,760,911		31,082,631		
OPERATING INCOME		8,998,628		10,812,019		
NON-OPERATING REVENUES (EXPENSES)						
Interest income		875,925		785,252		
Interest on debt		(10,644,611)		(11,869,952)		
Total non-operating revenues (expenses)		(9,768,686)		(11,084,700)		
CHANGE IN NET POSITION BEFORE DISTRIBUTIONS						
AND CONTRIBUTIONS		(770,058)		(272,681)		
Distributions to Member		(881,395)		(809,287)		
Member contributions		69,385		69,224		
CHANGE IN NET POSITION		(1,582,068)		(1,012,744)		
NET POSITION - BEGINNING OF YEAR		12,660,043		13,672,787		
NET POSITION - END OF YEAR	\$	11,077,975	\$	12,660,043		

The accompanying notes are an integral part of these financial statements.

# NORTHERN CALIFORNIA GAS AUTHORITY No. 1 STATEMENTS OF CASH FLOWS

CASH FLOWS FROM OPERATING ACTIVITIES	 2018		
			2017
Descripts from any solar to Mambor			
Receipts from gas sales to Member	\$ 2,757,811	\$	6,782,399
Receipts from others	40,837,605		34,964,523
Receipts/payments for credit support collateral	(825,801)		(572,927)
Net cash provided by operating activities	42,769,615		41,173,995
CASH FLOWS FROM NONCAPITAL FINANCING ACTIVITIES			
Repayment of bonds	(31,305,000)		(28,395,000)
Interest payments on long-term debt	(10,953,301)		(12,142,673)
Distributions to Member	(881,395)		(809,287)
Net cash used in noncapital financing activities	(43,139,696)		(41,346,960)
CASH FLOWS FROM INVESTING ACTIVITIES			
Interest received	846,364		758,305
Net cash provided by investing activities	846,364		758,305
Net increase in cash and cash equivalents	476,283		585,340
Cash and cash equivalents - beginning of the year	21,239,192		20,653,852
Cash and cash equivalents - end of the year	\$ 21,715,475	\$	21,239,192
CASH AND CASH EQUIVALENTS INCLUDED IN:			
Restricted cash and cash equivalents	\$ 21,715,475	\$	21,239,192
Cash and cash equivalents - end of the year	\$ 21,715,475	\$	21,239,192
RECONCILIATION OF OPERATING INCOME TO			
NET CASH PROVIDED BY OPERATING ACTIVITIES			
Operating income	\$ 8,998,628	\$	10,812,019
Adjustments to reconcile operating income to net cash provided	, ,		, ,
by operating activities:			
Amortization of prepaid gas supply	34,586,730		30,908,611
Regulatory amortization	104,796		104,796
Payments for credit support collateral	(825,801)		(572,927)
Changes in operating assets and liabilities:			
Receivables	(164,123)		(147,728)
Payables and accruals	69,385		69,224
Net cash provided by operating activities	\$ 42,769,615	\$	41,173,995
SUPPLEMENTAL DISCLOSURE OF NONCASH			
RELATED FINANCING ACTIVITIES			
	\$ (15,630)	\$	(15,630)
Amortization of debt related premiums	 (10,000)	-	69,224

The accompanying notes are an integral part of these financial statements.

# NORTHERN CALIFORNIA GAS AUTHORITY No. 1 NOTES TO FINANCIAL STATEMENTS As of and for the Years Ended December 31, 2018 and 2017

#### NOTE 1. ORGANIZATION AND OPERATIONS

The Northern California Gas Authority No. 1 (Agency) is a joint powers authority (JPA) formed by the Sacramento Municipal Utility District (SMUD) and the Sacramento Municipal Utility District Financing Authority (SFA) pursuant to the California Government Code (collectively, Members). SFA is a JPA formed by SMUD and the Modesto Irrigation District. The purpose of the Agency is to prepay for a supply of a fixed quantity of natural gas to be delivered over a twenty-year period (Gas Project) by Morgan Stanley Capital Group, Inc. (MSCG) under a Prepaid Gas Purchase and Sale Agreement (Prepaid Agreement) between the Agency and MSCG. The Prepaid Agreement terminates on May 31, 2027. MSCG is obligated to make payments to the Agency for any shortfall of gas not delivered or taken under the Prepaid Agreement for any reason, including force majeure.

The Agency has entered into a Gas Supply Contract (GSC) with SMUD that provides for the sale of all of the natural gas delivered to the Agency over the term of the Prepaid Agreement. SMUD is obligated to pay the Agency for the quantities of gas delivered under the GSC and to pay damages for gas that SMUD fails to take pursuant to the terms of the GSC. SMUD has no obligation to pay for gas that the Agency fails to deliver. The Agency anticipates that SMUD will be the only project participant with respect to the Gas Project during the term of the Prepaid Agreement. However, in the event of a default by SMUD under the GSC, the Agency has agreed to terminate the GSC and may enter into a replacement GSC with one or more municipal utilities on substantially the same terms as the GSC.

The Agency has no employees. The Gas Project is operated by SMUD's staff. SMUD is obligated to contribute to the Agency the actual costs of providing administrative and general services. SMUD contributed \$0.1 million both in 2018 and 2017 for administrative and general services provided to the Agency by SMUD.

The JPA agreement will remain in effect until terminated by a supplemental written agreement of the parties; provided, that in no event shall the JPA agreement terminate while any contracts between the Agency and either of the parties or other parties are in effect, or while any bonds or notes of the Agency are outstanding. Gas Project revenues and the subsequent payments of principal and interest related to the Agency's long-term debt are dependent upon the continued delivery of natural gas to the Gas Project under the Prepaid Agreement. Various termination events are specified in the Prepaid Agreement. Upon the occurrence of any such event, the Prepaid Agreement may be terminated by the Agency or MSCG. If the Prepaid Agreement is terminated, MSCG will be required to pay a scheduled termination payment to the Agency. Any termination of the Prepaid Agreement will result in the extraordinary mandatory redemption of the Agency's long-term debt. Neither SFA nor SMUD has any obligation or liability to the Agency beyond that specifically provided for in the JPA agreement or the Gas Project agreement.

The Agency's Commission is comprised of SMUD's Board of Directors. The Agency is a separate legal entity; however, it is also included in the consolidated financial statements of SMUD as a component unit of SMUD's financial reporting entity because of the extent of its operational and financial relationships with SMUD.

#### NOTE 2. SUMMARY OF SIGNIFICANT ACCOUNTING POLICIES

**Method of Accounting.** The accounting records of the Agency are maintained in accordance with Generally Accepted Accounting Principles for proprietary funds as prescribed by the Governmental Accounting Standards Board (GASB). The Agency's accounting records generally follow the Uniform System of Accounts for Public Utilities and Licensees prescribed by the Federal Energy Regulatory Commission. The financial statements are reported using the economic resources measurement focus and the accrual basis of accounting. Revenues are recorded when earned and expenses are recorded when a liability is incurred, regardless of the timing of related cash flows. Natural gas sale revenues and purchase costs that are directly related to delivery of natural gas are reported as operating revenues and expenses. All other revenues and expenses are reported as non-operating revenues and expenses.

**Use of Estimates.** The preparation of financial statements in conformity with accounting principles generally accepted in the United States of America (U.S.) requires management to make estimates and assumptions that affect the reported amounts of assets, liabilities, revenues and expenses. Actual results could differ from those estimates.

**Restricted Assets.** The Agency's restricted assets are comprised of U.S. government securities and commercial paper which use is limited for specific purposes pursuant to the Indenture of Trust (Indenture) requirements. The Indenture specifies the flow of cash into the various Agency funds and dictates when they may become unrestricted.

**Credit and Market Risk.** The Agency entered into a synthetic guaranteed investment contract (see Note 3) in 2007 and is exposed to credit risk related to nonperformance by its investment provider. This contract requires the investment provider to post collateral if their credit ratings fall below agreed upon levels. At December 31, 2018 and 2017, the Agency held \$2.4 million and \$3.2 million on deposit by the investment provider, respectively. The amount is recorded as current restricted asset with an associated current liability.

**Cash and Cash Equivalents.** Cash and cash equivalents include all debt instruments purchased with an original maturity of 90 days or less and all investments in money market funds.

**Receivable from Member.** The Agency records as a Receivable from Member the amounts due from SMUD for the purchase of natural gas from the Gas Project.

**Prepaid Gas Supply.** The Agency has prepaid for delivery of a natural gas supply with the proceeds from revenue bonds. The Agency provides for amortization on the historical cost of the Prepaid Gas Supply on a net present value (NPV) basis in which the change in the NPV of the Prepaid Agreement for the remaining term of its contract life from the beginning of the period to the end of the period is the amortization charged for the period. When the Agency amortizes its Prepaid Gas Supply, the amortization is recorded against the current portion of Prepaid Gas Supply.

**Regulatory Deferrals.** As a regulated entity, the Agency's financial statements are prepared in accordance with GASB Statement No. 62, "Codification of Accounting and Financial Reporting Guidance Contained in Pre-November 30, 1989 FASB and AICPA Pronouncements," which require that the effects of the rate making process be recorded in the financial statements. The Agency records regulatory assets and credits to reflect rate-making actions of the Commission. The account includes the unamortized debt issuance costs of previously issued bonds of the Agency. The regulatory asset is amortized using the straight line method over the remaining life of the associated bonds and recorded in Regulatory Amounts Collected in Rates in the Statements of Revenues, Expenses and Changes in Net Position.

**Prepaid Bond Insurance Costs.** The Agency recorded a prepaid asset for the prepaid bond insurance portion of unamortized debt issuance costs of previously issued bonds of the Agency. The prepaid bond insurance costs will be amortized using the straight line method over the remaining life of the associated bonds and recorded in Interest on Debt in the Statements of Revenues, Expenses and Changes in Net Position.

**Derivative Financial Instruments.** The Agency enters into forward contracts (interest rate swap and natural gas commodity price swap agreements) to manage its exposure to interest rate risk and market volatility of natural gas commodity prices. The Agency does not enter into these agreements for trading purposes. Due to the termination provisions of these agreements, they have no fair value, and therefore, there is no mark-to-market and the Agency does not record these derivative financial instruments on its Statement of Net Position. The Agency is exposed to the risk of early termination of the Prepaid Agreement if the counterparties default or if the swap agreements are terminated. Net swap payments received or paid for the gas swap are reported as a component of Operating Revenues in the Statement of Revenues, Expenses and Changes in Net Position.

**Interest Rate Swap Agreements.** The Agency enters into interest rate swap agreements to modify the effective interest rates on outstanding debt. Interest expense is reported net of the swap payments received or paid as a component of Interest on Debt in the Statement of Revenues, Expenses and Changes in Net Position.

Net Position. The Agency classifies its Net Position into two components as follows:

- Restricted This component of net position consists of assets with constraints placed on their use, either externally or internally. Constraints include those imposed by debt indentures (excluding amounts considered in net capital), grants or laws and regulations of other governments, by law through constitutional provisions or enabling legislation, or by the Board. These restricted assets are reduced by liabilities and deferred inflows of resources related to those assets.
- Unrestricted This component of net position consists of net amount of the assets, deferred outflows of resources, liabilities, and deferred inflows of resources that do not meet the definition of "Restricted."

Gas Sales to Member. Gas sales to Member are recorded as revenues when the natural gas is delivered.

**Operating Expenses.** Operating expenses include the cost of sales and services, administrative expenses and amortization on Prepaid Gas Supply assets and Regulatory Costs for Future Recovery and are recorded when incurred.

Distributions to Member. Amounts paid to SMUD from surplus funds are recorded as Distributions to Member.

**Member Contributions.** Amounts contributed by SMUD for the actual costs of providing administrative and general services are recorded as Member Contributions.

**Subsequent Events.** Subsequent events for the Agency have been evaluated through February 15, 2019, which is the date that the financial statements were available to be issued.

**Recent Accounting Pronouncements.** In January 2017, GASB issued SGAS No. 84, "*Fiduciary Activities*" (GASB No. 84). This statement establishes standards of accounting and financial reporting for fiduciary activities. GASB No. 84 establishes criteria for identifying fiduciary activities of all state and local governments. The focus of the criteria generally is on (1) whether a government is controlling the assets of the fiduciary activity and (2) the beneficiaries with whom a fiduciary relationship exists. An activity meeting the criteria should be reported in a fiduciary fund in the basic financial statements. Governments with activities meeting the criteria should present a statement of fiduciary net position and a statement of changes in fiduciary net position. The statement of fiduciary net position reports the assets, deferred outflows of resources, liabilities, deferred inflows of resources, and fiduciary net position of the fiduciary fund(s). This statement also provides for the

recognition of a liability to the beneficiaries in a fiduciary fund when an event has occurred that compels the government to disburse fiduciary resources. This statement is effective for the Agency in 2019. The Agency is currently assessing the financial statement impact of adopting this statement.

In March 2017, GASB issued SGAS No. 85, "*Omnibus 2017*" (GASB No. 85). GASB No. 85 addresses a variety of topics including issues related to blending component units, goodwill, fair value measurement and application, and postemployment benefits (pensions and other postemployment benefits). This statement is effective for the Agency in 2018. The Agency has assessed the financial statement impact of adopting the new statement, and its impact is not material.

In May 2017, GASB issued SGAS No. 86, "*Certain Debt Extinguishment Issues*" (GASB No. 86). The primary objective of this statement is to improve consistency in accounting and financial reporting for in-substance defeasance of debt by providing guidance for transactions in which cash and other monetary assets acquired with only existing resources (resources other than the proceeds of refunding debt) are placed in an irrevocable trust for the sole purpose of extinguishing debt. GASB No. 86 also improves accounting and financial reporting for prepaid insurance on debt that is extinguished and notes to financial statements for debt that is defeased in substance. This statement is effective for the Agency in 2018. The Agency has assessed the financial statement impact of adopting the new statement, and its impact is not material.

In June 2017, GASB issued SGAS No. 87, "Leases" (GASB No. 87). The objective of this statement is to better meet the information needs of financial statement users by improving accounting and financial reporting for leases by governments. GASB No. 87 requires recognition of certain lease assets and liabilities for leases that previously were classified as operating leases and recognized as inflows of resources or outflows of resources based on the payment provisions of the contract. It establishes a single model for lease accounting based on the foundational principle that leases are financings of the right to use an underlying asset. Under GASB No. 87, a lessee is required to recognize a lease liability and an intangible right-to-use lease asset, and a lessor is required to recognize a lease receivable and a deferred inflow of resources. The lease liability should be measured at the present value of payments expected to be made during the lease term. As payments are made the lease liability is reduced and an outflow of resources (interest expense) is recognized for the interest on the liability. The lease asset should be amortized in a systematic and rational manner over the shorter of the lease term or the useful life of the underlying asset. The lease receivable should be measured at the present value of the lease payments expected to be received during the lease term. Any payments received are first allocated to accrued interest receivable and then to lease receivable. The deferred inflow of resources should be recognized as inflows of resources (revenue) in a systematic and rational manner over the term of the lease. The lessor should not derecognize the asset underlying the lease. A lease is defined as a contract that conveys control of the right to use another entity's nonfinancial asset (the underlying asset) as specified in the contract for a period of time in an exchange or exchange-like transaction. Examples of nonfinancial assets include buildings, land, vehicles, and equipment. Any contract that meets this definition should be accounted for under the leases guidance, unless specifically excluded in this statement. The lease term is defined as the period during which a lessee has a noncancellable right to use an underlying asset, plus the following periods, if applicable. A short-term lease is defined as a lease that, at the commencement of the lease term, has a maximum possible term under the lease contract of 12 months (or less), including any options to extend, regardless of their probability of being exercised. Lessees and lessors should recognize short-term lease payments as outflows of resources (expenses) or inflows of resources (revenues), respectively, based on the payment provisions of the lease contract. This statement is effective for the Agency in 2020. The Agency is currently assessing the financial statement impact of adopting this statement.

In March 2018, GASB issued SGAS No. 88, "Certain Disclosures Related to Debt, Including Direct Borrowings and Direct Placements" (GASB No. 88). The primary objective of this statement is to improve the information that is disclosed in notes to financial statements related to debt, including direct borrowings and direct placements. GASB No. 88 also clarifies which liabilities should be included when disclosing information related to debt. This statement defines debt for purposes of disclosure in notes to financial statements as a liability that arises from a contractual obligation to pay cash (or other assets that may be used in lieu of cash) in one or more payments to settle an amount that is fixed at the date the contractual obligation is established. GASB No. 88 also requires additional information related to debt be disclosed,

including unused lines of credits; assets pledged as collateral for the debt; and terms specified in debt agreements related to significant events of default with finance-related consequences, significant termination events with finance-related consequences, and significant subjective acceleration clauses. This statement also requires that existing and additional information be provided for direct borrowings and direct placements of debt separately from other debt. This statement is effective for the Agency in 2019. The Agency is currently assessing the note disclosure impact of adopting this statement.

In June 2018, GASB issued SGAS No. 89, "Accounting for Interest Cost Incurred before the End of a Construction *Period*" (GASB No. 89). The objectives of this statement are (1) to enhance the relevance and comparability of information about capital assets and the cost of borrowing for a reporting period and (2) to simplify accounting for interest cost incurred before the end of a construction period. GASB No. 89 establishes accounting requirements for interest cost incurred before the end of a construction period. This statement requires that interest cost incurred before the end of a construction period in which the cost is incurred for financial statements. As a result, interest cost incurred before the end of a construction period will not be included in the historical cost of a capital asset reported in a business-type activity. The GASB has allowed that provided the criteria for regulated operations are met and the entity has elected regulatory accounting, qualifying interest cost may be capitalized as a regulatory asset. This statement is effective for the Agency in 2020. The Agency has assessed the financial statement impact of adopting the new statement, and since the Agency has no borrowings for construction, this statement has no impact on the Agency.

In August 2018, GASB issued SGAS No. 90, "*Majority Equity Interests*" (GASB No. 90). The objectives of this statement are to improve the consistency and comparability of reporting a government's majority equity interest in a legally separate organization and to improve the relevance of financial statement information for certain component units. GASB No. 90 defines a majority equity interest and specifies that a majority equity interest in a legally separate organization should be reported as an investment if a government's holding of the equity interest meets the definition of an investment. A majority equity interest that meets the definition of an investment should be measured using the equity method. For all other holdings of a majority equity interest, a government should report the legally separate organization as a component unit. The government should report an asset related to the majority equity interest using the equity method. This statement is effective for the Agency in 2019. The Agency is currently assessing the financial statement impact of adopting this statement but does not expect it to be material.

# NOTE 3. CASH, CASH EQUIVALENTS, AND INVESTMENTS

**Cash Equivalents and Investments.** The Agency's investments are governed by the California State and Municipal Codes and its Indenture, which allow Agency investments to include: obligations which are unconditionally guaranteed by the U.S. Government or its agencies or instrumentalities; direct and general obligations of the State or any local agency within the State; bankers' acceptances; commercial paper; certificates of deposit; repurchase and reverse repurchase agreements; medium term corporate notes; Local Agency Investment Fund; and money market funds. The Agency's investment policy also includes restrictions for investments relating to maximum amounts invested as a percentage of total portfolio and with a single issuer, maximum maturities, and minimum credit ratings.

**Credit Risk.** This is the risk that an issuer of an investment will not fulfill its obligation to the holder of the investment. To mitigate the risk, the Agency limits investments to those rated, at a minimum, "A-1" or equivalent for short-term investments and "A" or equivalent for medium-term corporate notes by a nationally recognized rating agency.

**Custodial Credit Risk.** This is the risk that in the event of the failure of a depository financial institution or counterparty to a transaction, the Agency's deposits may not be returned or the Agency will not be able to recover the value of its deposits, investments or securities that are in the possession of another party. The Agency does not have a deposit policy for custodial credit risk. At December 31, 2018 and 2017, the Agency had money market funds of \$5.1 million and \$3.4 million which were uninsured, respectively. At December 31, 2018 and 2017, \$2.7 million of the money market funds were held in trust for the benefit of the Agency, and \$2.4 million and \$3.2 million represent amounts held by the Agency as a collateral deposit by an investment provider, respectively.

**Concentration of Credit Risk.** This is the risk of loss attributed to the magnitude of an entity's investment in a single issuer. The Agency places no limit on the amounts invested in any one issuer for federal agency securities. To limit the Agency's credit risk for commercial paper purchased under the Debt Service Fund Agreement, the aggregate maturity amount invested in any combination of one issuer, affiliate of issuer, or backed by any one credit support, cannot exceed \$30.0 million. The Agency has concentrations of risk greater than five percent invested in Chesham Finance of 100 percent at December 31, 2018 and 2017.

**Interest Rate Risk.** This is the risk that investments are exposed to fair value losses arising from increasing interest rates. Though the Agency has restrictions as to the maturities of some of the investments, it does not have a formal policy for interest rate risk. At December 31, 2018 and 2017, all of the Agency's investments had maturities of one year or less.

**Debt Service Fund Agreement.** The Agency has entered into a synthetic guaranteed investment contract, in the form of a forward supply agreement, in which it has agreed to purchase securities with the debt service deposit amounts for a guaranteed fixed rate of return of 5.148 percent. The agreement terminates on June 30, 2027.

The following schedules present credit risk by type of security held at December 31, 2018 and 2017. The credit ratings listed are from Standard & Poor's (S&P).

The Agency's cash and cash equivalents consist of the following:

	Credit		Decemb	31,	
	Rating	2018			2017
Cash and Cash Equivalents:					
Money market funds	AAAm	\$	5,088,917	\$	3,394,505
Commercial paper - Chesham Finance	A-1		16,626,558		17,844,687
Total cash and cash equivalents		<u>\$</u>	21,715,475	\$	21,239,192

The Agency's cash and cash equivalents are classified in the Statements of Net Position as follows:

		December 31,				
		2018		2017		
Cash and Cash Equivalents:						
Debt service fund	\$	19,336,565	<u>\$</u>	18,032,562		
Other restricted funds:						
Collateral for credit support		2,378,131		3,203,932		
Revenue fund		779		2,698		
Total other restricted funds		2,378,910		3,206,630		
Total cash and cash equivalents	<u>\$</u>	21,715,475	<u>\$</u>	21,239,192		

#### NOTE 4. PREPAID GAS SUPPLY

The Agency's prepaid gas supply is presented below:

	December 31,					
		2018				
Prepaid gas supply	\$	220,796,428	\$	255,074,364		
Prepaid gas supply revenue		1,552,089		1,860,883		
Total prepaid gas supply		222,348,517		256,935,247		
Less: amounts due within one year		(24,948,582)		(34,586,730)		
Total prepaid gas supply - noncurrent portion	<u>\$</u>	197,399,935	\$	222,348,517		

The following summarizes prepaid gas supply activity for the year ended December 31, 2018:

	Γ	December 31,				December 31,
		2017	Terminat	tions	Amortization	2018
Prepaid gas supply	\$	255,074,364	\$	-0-	\$ (34,277,936)	\$ 220,796,428
Prepaid gas supply revenue		1,860,883		-0-	(308,794)	1,552,089
Total prepaid gas supply	<u>\$</u>	256,935,247	\$	-0-	\$ <u>(34,586,730</u> )	<u>\$ 222,348,517</u>

The following summarizes prepaid gas supply activity for the year ended December 31, 2017:

	D	ecember 31,				December 31,
		2016	Terminatio	ns	Amortization	2017
Prepaid gas supply	\$	285,694,149	\$	-0-	\$ (30,619,785)	\$ 255,074,364
Prepaid gas supply revenue		2,149,709		-0-	(288,826)	1,860,883
Total prepaid gas supply	\$	287,843,858	\$	-0-	<u>\$ (30,908,611</u> )	<u>\$ 256,935,247</u>

The prepaid gas supply is the discounted NPV of the fixed monthly natural gas prices per million British Thermal Units (mmbtu) as specified in, and over the remaining term of, the Prepaid Agreement. The prepaid gas supply revenue is the discounted NPV of \$0.07 per mmbtu over the remaining term of the Prepaid Agreement.

# NOTE 5. LONG-TERM DEBT

The Agency issued \$668.5 million of 2007 Series B Gas project revenue bonds in May 2007 (Bonds) with variable interest rates, maturing July 2027.

The Agency's long-term debt is presented below:

	December 31,				
	2018	2017			
2007 Series B Gas project revenue bonds, variable rates, 2019-2027	\$ 233,170,000 \$	264,475,000			
Less: amounts due within one year	(34,560,000)	(31,305,000)			
Total long-term debt - net	<u>\$ 198,610,000</u> <u>\$</u>	233,170,000			

The following summarizes long-term debt activity for the year ended December 31, 2018:

	December 31,	Payments/	December 31,	
	2017 Additions	Amortizations	2018	
2007 Gas project revenue bonds	<u>\$ 264,475,000</u> <u>\$</u>	<u>0- \$ (31,305,000)</u>	<u>\$ 233,170,000</u>	
Total long-term debt	<u>\$ 264,475,000</u> <u>\$ -</u>	<u>0</u> - <u>\$ (31,305,000</u> )	<u>\$ 233,170,000</u>	

The following summarizes long-term debt activity for the year ended December 31, 2017:

	December 31,				Payments/	December 31,	
		2016		Additions	 Amortizations		2017
2007 Gas project revenue bonds	\$	292,870,000	\$	-0-	\$ (28,395,000)	\$	264,475,000
Total long-term debt	\$	292,870,000	\$	-0-	\$ (28,395,000)	<u>\$</u>	264,475,000

The annual debt service requirements to maturity for the Bonds are as follows at December 31, 2018:

Year	Principal		Interest	Total
2019	\$ 34,560,0	000 \$	9,622,299	44,182,299
2020	16,675,0	000	8,368,752	25,043,752
2021	18,450,0	000	7,631,960	26,081,960
2022	20,550,0	000	6,815,276	27,365,276
2023	22,865,0	000	5,905,895	28,770,895
2024-2027 (combined)	120,070,0	000	12,294,915	132,364,915
Total	<u>\$ 233,170,0</u>	<u>000</u> <u>\$</u>	50,639,097	<u>\$ 283,809,097</u>

Interest includes interest requirements for fixed rate debt at their stated rates and variable rate debt covered by interest rate swaps at their fixed swap rate.

The Agency had pledged future net revenues to repay \$233.2 million and \$264.5 million at December 31, 2018 and 2017, respectively, for Bonds issued in May 2007. Proceeds from the Bonds were used to purchase the Gas Project from MSCG at a price of \$754.1 million with the remaining amounts used to fund the appropriate accounts for the Agency. The Bonds, payable through 2027, are secured solely by a pledge of and lien on the trust estate under the Indenture which includes bond proceeds, rights under the GSC, revenues, any termination payment and any investment income. Annual principal and interest payments on the Bonds are expected to require approximately 100 percent of the Agency's net revenues. The total principal and interest remaining to be paid on the Bonds was \$283.8 million and \$326.1 million at December 31, 2018 and 2017, respectively. Debt service payments on the Bonds are made quarterly on January 1, April 1, July 1 and October 1. Principal and interest paid was \$42.3 million and \$40.5 million for 2018 and 2017, respectively. Total gross revenues were \$44.6 million and \$42.7 million for 2018 and 2017, respectively.

The ability of the Agency to pay related principal and interest payments associated with the Bonds is contingent upon the continued successful operation of the Gas Project. If the Prepaid Agreement were to terminate, a termination payment would be received into the trust estate from MSCG. The amount of the termination payment, together with the amounts required to be on deposit in certain funds and accounts held by the trustee, has been calculated to provide a sum sufficient to pay the redemption price of the Bonds upon early termination of the Prepaid Agreement. The amount of termination payment declines over time as MSCG performs its gas delivery obligations under the Prepaid Agreement. Agency Members are not obligated to pay debt service costs if the Gas Project is unable to operate pursuant to the Prepaid Agreement or if revenues generated by the Gas Project are insufficient to meet debt service obligations.

**Interest Rate Swap Agreements - 2007 Series B Bonds.** The following summarizes the Agency's two swap agreements at December 31, 2018:

					Credit Support Provider
Notional	Agency	Fixed	Floating	Termination	Credit
 Amount	Pays	Rate	Rate	Date	Rating (S&P)
\$ 34,560,000	Fixed	4.144%	67% of LIBOR +.63%	07/01/19	A+
198,610,000	Fixed	4.304%	67% of LIBOR +.72%	07/01/27	A+

The following summarizes the Agency's two swap agreements at December 31, 2017:

					Credit Support Provider
Notional	Agency	Fixed	Floating	Termination	Credit
 Amount	Pays	Rate	Rate	Date	Rating (S&P)
\$ 65,865,000	Fixed	4.144%	67% of LIBOR +.63%	07/01/19	BBB+
198,610,000	Fixed	4.304%	67% of LIBOR +.72%	07/01/27	BBB+

At December 31, 2018 and 2017, the Agency had two variable-to-fixed interest rate swap agreements with a counterparty. The Agency pays the counterparty a fixed rate on the notional amount and receives a floating rate equal to 67 percent of the three month London Interbank Offered Rates (LIBOR) (2.80 percent and 1.69 percent at December 31, 2018 and 2017, respectively) plus an interest rate spread, as specified in each swap agreement. The total notional amounts of the two swaps at December 31, 2018 and 2017 were \$233.2 million and \$264.5 million, respectively, and were equivalent to the outstanding principal balance on the Agency's Bonds. The swaps are amortized over the life of their respective swap agreements in a manner corresponding to the principal repayment schedule of the Bonds. Early termination of the swaps would occur upon termination of the Prepaid Agreement for any reason. Upon early termination, the swaps would have no value to either party.

Variable Rate 2007 Series B Bonds. The Agency's variable rate Bonds bear interest at quarterly rates, ranging from 2.50 percent to 2.59 percent at December 31, 2018.

# NOTE 6. COMMITMENTS

**Natural Gas Commodity Price Swap Agreement.** The Agency has entered into a floating-to-fixed natural gas commodity price swap agreement (Gas Swap Agreement) with a counterparty for the purpose of fixing the variable price on the Agency's natural gas sales to SMUD under the GSC. The Agency pays an index-based natural gas price over the twenty-year period and receives a fixed natural gas price as specified in the Gas Swap Agreement, for notional quantities of natural gas at a pricing point corresponding to the daily contract quantity and the delivery point under the Prepaid Agreement. The Gas Swap Agreement terminates on May 31, 2027. The total notional amount of the Gas Swap Agreement remaining at December 31, 2018 was 27.8 million mmbtu. Presently, the Gas Swap Agreement is 15,992 mmbtu per calendar day, and this amount will change on June 1 of each remaining year of the Gas Swap Agreement and will range from 8,678 to 15,992 mmbtu per calendar day. Early termination of the Gas Swap Agreement would occur upon termination of the Prepaid Agreement for any reason whatsoever. Upon early termination, the Gas Swap Agreement would have no value to either party.

## NOTE 7. CONTINGENCIES

**General Contingencies.** The Agency's ability to make principal and interest payments on its Bonds is contingent upon the continued delivery of natural gas to the Gas Project under the Prepaid Agreement. The Members are not obligated to make principal and interest debt service payments in the event the Gas Project does not operate and there are insufficient funds to pay the bondholders. The Agency expects that the natural gas will continue to be delivered as planned.

In the normal operation of business, the Agency is party to various claims, legal actions and complaints. Management and the Agency's legal counsel believe that there are no material loss contingencies that would have a material adverse impact on the financial position of the Agency.

21