
Exhibit to Agenda Item #13

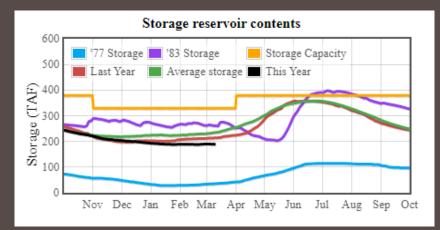
Provide the Summary of SMUD's current Power Supply Costs.

Board of Directors Meeting Thursday, March 18, 2021, scheduled to begin at 5:30 p.m. Virtual Meeting (online)

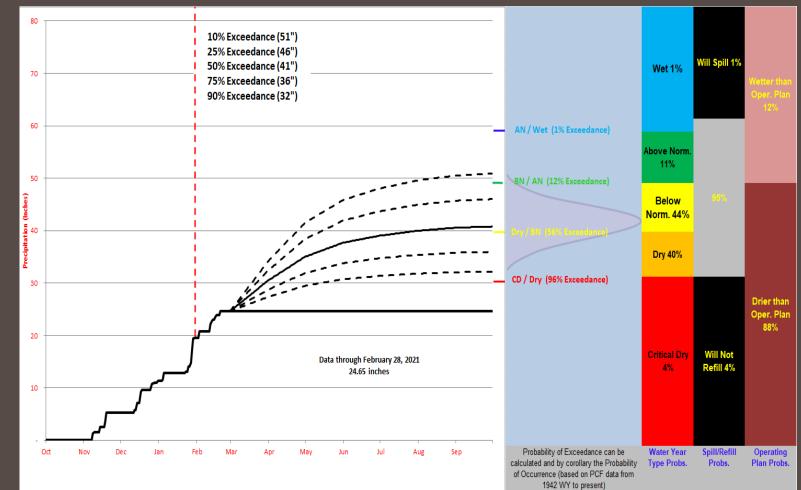


Precipitation Levels

Precipitation - Pacific House Plan vs. Actual/Forecast							
Month	Plan	Actual	Difference				
Oct-20	2.13"	0.00"	-2.13"				
Nov-20	7.61"	5.30"	-2.31"				
Dec-20	7.45"	6.08"	-1.37"				
Jan-21	9.29"	8.18"	-1.11"				
Feb-21	8.49"	5.09"	-3.40"				
Total	34.97"	24.65"	-10.32"				



2





Commodity Budget: Mitigations & Forecast

SMUD has in place financial mitigation tools that hedge against hydroelectric uncertainty

- HRSF Balance \$74.7M
 - WY (Apr20-Mar21) forecasted withdrawal \$13.3M
- RSF WAPA Balance \$44.7M
 - 2021 forecasted transfer out of the WAPA RSF \$6.1M

2021 Commodity Costs Forecast vs. Budget (in millions)								
Forecast		Budget		Difference				
\$	426	\$	441	\$	(15)			
Hydro Performance as February 28, 2021								
		Forecasted (GWh)	2021 Budget (GWh)		Variance (GWh)			
UARP		1,177	1,558		-380			
WAPA		533	661		-128			
UARP + WAPA		1,710	2,219		-508			

